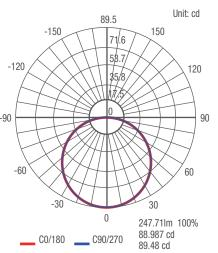




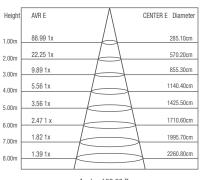
Product No.	643000 644000 646000
Applications	Indoor
Power Consumption	6 Watts
Input Voltage	100-240 VAC 50/60Hz
Operating Temp	-20~85°C
Light Source	SMD LED
CCT - 643000 646000	3,000K Warm White 6,000K Cool White
Lumens	330 lm
	420 lm
CRI	≥70
IP Rating	IP44
Power Factor	>0.5
UL Listing	-
Beam Angle Lifetime Rating Certifications	>108° 3 Years or 30,000 hrs CE ROHS
Fixture/Bulb Type Product Dimensions Cut Hole Weight	Panel Light Ø105 mm 25mm Thick Ø95 mm -
Finishes Housing Material Lens Dimmable	White Die-cast Aluminum Frosted Yes, 64 Dim Driver
Power Supply included (64 Driver)	

## **6 Watt LED 4**"Round Panel Light

## Luminaire Photometrics Data



#### Beam Angle: 109.90 Deg



Angle : 109.90 Deg



LED

SAVING

# **Technical Specifications**

Product Specification Sheet No. 64RD Series Panel Light Platinum Imports Inc Lot 2A Edgehill St Thomas BB22019

Usage Residential

Suitable for indoor application for illumination of high use areas such as kitchens, great rooms, studies, bathrooms, etc.

## **Limited Warranty**

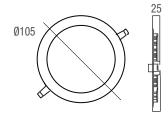
We warrant this product to be free from defects in material and workmanship existing at the time of manufacture for a period of three (3) years from the initial purchase date (proof of purchase required).

We will replace any faulty bulbs, chips, drivers, or fixtures within three (3) years the initial purchase date.

This limited warranty does not cover misuse, normal wear and tear, or failure to follow installation instructions.

Call +1 246 424 2488 to report any incidents.





Drawing is not to scale, dimensions in mm.

## **Dimensional Drawing**

Available in Warm White and Cool White.

Replaces exisiting recessed fixtures. Suitable for wood or drywall installation.





Anticorrosive Die-cast Aluminum

Low Heat Emission

Maintenance

No Infrared (IR) Radiation

Wipe with a clean damp cloth.

Good Colour Rendering Index (CRI)

Keep lens clean to ensure even dispersion of light.

This light is not rated for use in outdoor applications.

#### Rev. 27072015-001

GoLED reserves the right (1) to make changes in specifications and materials, and (2) to change or discountinue models, both without notice or obligation. Dimensions are for reference only. Please allow 3-6 weeks for special orders.

© 2015 Platinum Imports, Inc. All rights reserved. For informational purposes only. The UL logo is a registered trademark of UL LLC. The CE marking indicates that this product complies with EU legislation. The ROHS certification verifies that this product is free from lead (Pb), mercury (Hg), cadium (Cd), hexavalent chromium (Cr6+), polybrominated biphenyls (PBB), polybrominated diphenvl ether (PBDE).

EMISSIONS

### Installation Instructions

It is recommended that you seek the services of a qualified electrician when removing or installing lighting.



Always ensure that the power has been turned off from the breaker before proceeding.

2 Make the cut hole in the ceiling based on the insertable side of the fixture.



3 Prepare the fixture for mounting and connect the LED driver.

4 Cock the springs on each side of the panel and insert vertically into ceiling hole.

5 The spring will automatically push down, locking the fixture inplace.

